

URS-WHT-13255

SPECIFICATION DATA SHEET

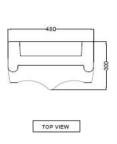
PRODUCT DETAILS									
Manufacturer : Jaquar		Туре:	Urinal						
Range	Urinal	Colour:	White						
Outlet	Vertical	Material:	Ceramic - Vitreous China						
	Inlet hole dia. 30 Ø+2 -1mm	BOM doc.NO.	JSW/01/2018/0135						
Technical Details:	ID of waste outlet hole 30 Ø+2 -1 mm		·						

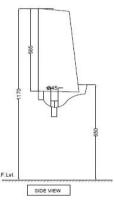
Vertical distance between the centre line of the top Inlet and the centre line of the waste outlet hole ≤ 500 mm ARTICLE NAME: WALL HUNG URINAL

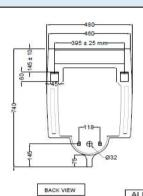




TECHNICAL DIMENSIONS







ALL DIMENSIONS ARE IN MM. (TOLERANCE ± 5 MM)

10 - 11 - 12 - 12 - 12 - 12 - 12 - 12 -								
PRODUCT DIMENSIONS				USP				
Length (mm)	Width (mm)	Height (mm)	Net weight (kg)	Anti-nama alam				
480	300	740	25.5	Anti germ glaze				
ACCESSORIES PROVIDED								
	Urinal /	Accessories		ZPS-WHT-UA01				
Suitable senson				SHR-CHR-51097				
Waste Coupling				ZPS-WHT-UA05				
CARE AND CLEANING GUIDELINES								

- ★ Vitreous china sanitary ware products are fragile in nature and need to be handled with care (to avoid personal injury) at all times during its storage, handling, installation and use thereafter.
- ★ The product is heavy and it is recommended that two persons hold it while it is being fixed.
- ★ Carefully inspect the new product for damage before installation.
- \bigstar Risk of product damage. Over tightening may cause breakage or chipping of vitreous china.
- \bigstar Risk of external leakage. Do not lift or rock the bowl after placement.
- \bigstar Always test your cleaning solution on an inconspicuous area on the product before applying it to the entire surface.
- ★ Do not allow cleaners to sit or soak on the product.
- \bigstar Use a soft, dampened sponge or cloth to clean. Never use abrasive material like a bristle brush or scouring pad.
- $m{\star}$ Wipe surfaces clean and rinse completely with water immediately after applying cleaners.
- ★ Clean Chrome, stainless steel surfaces once a week. Do not use cleaners containing chloride on chrome, stainless steel. If used, rinse the surface immediately to prevent corrosion.
- \bigstar Wherever chrome plating is used on the products, use only warm water to clean and then dry with a soft cloth.

CERTIFICATION

Compliance: IS 2556.4:2004/IS 2556.1:1994 BS EN 14688 :2015

All technical dimensions are in accordance to British standards, Bureau of Indian Standards

PACKAGING DETAIL				LOADING PALLET DETAIL				
Length (mm)	Width (mm)	Height (mm)	Weight(kg)	Length (mm)	Width (mm)	Height (mm)	Height (mm)	
790	480	325	25.8	1140	1140	2285	20	
	J _P							
Prepared By		Controlled By		Verified By		Approved By		
Designer Quality control			Product Manager Sanitaryware Head					
Date								
Revision/Version	1			Plotter Updated on	Month	10-Jul	Year 2018	